A publication of the AIP Statistical Research Center August 2019

tocus on

stats@aip.org 301.209.3070

Astronomy Degree Recipients: One Year After Degree

Data from the degree recipient follow-up survey for the classes of 2014, 2015, and 2016

Patrick Mulvey and Jack Pold

The number of students earning undergraduate astronomy degrees in the US has been steadily increasing. In 2015–16, an all-time high of 469 astronomy bachelor's degrees were awarded; this was up 14% from the previous year. In this report, we will look at what these students did after earning their astronomy degrees using data from our degree follow-up survey. In addition to students earning bachelor's degrees, we will also look at those earning masters and doctorates in astronomy. Since the number of graduates each year is relatively low, we combine survey responses from the classes of 2014, 2015, and 2016.

Astronomy Bachelors

Table 1

Demographic Profile of Astronomy Bachelors, Classes of 2014, 2015 & 2016 Combined

	Men	65%
Gender*	Women	35%
	US	93%
Citizenship*	Non-US	95% 7%
	20-23	80%
Age	20 23	20%
	No	52%
Double Major	Yes	48%

*Data from the AIP Enrollments and Degrees Survey

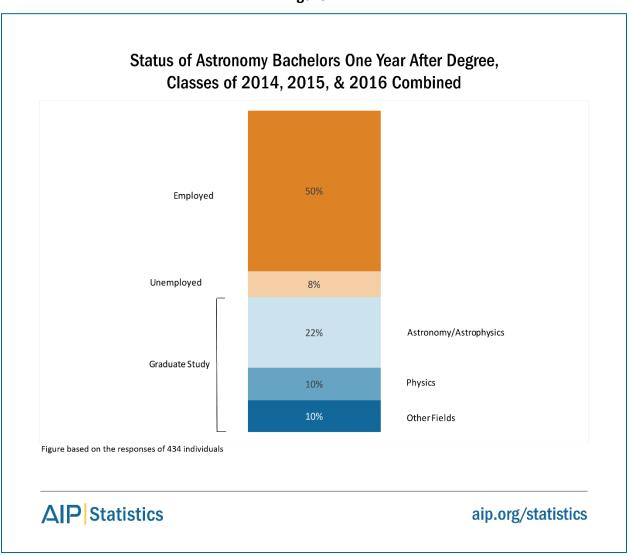
AIP Statistics

aip.org/statistics

In recent years, women have comprised about a third of the astronomy bachelor's degrees awarded (**Table 1**). For comparison, women represented about one-fifth of the physics

bachelors during the same time period. Almost half (48%) of the astronomy bachelors indicated they were graduating with a double major. About two-thirds of those with double majors indicated they were also majoring in physics. Mathematics was the next most common other major.

Post-degree outcomes for new astronomy bachelors were fairly evenly split between those entering the workforce and those pursuing graduate studies (**Figure 1**). A greater proportion of the women (49%) pursued graduate studies than the men (36%). Differences in initial status also occurred depending on whether an individual graduated with a double major. Astronomy bachelors who graduated with a double major were more likely to be enrolled in graduate programs than those who did not.



Astronomy Bachelors: Initial Status

Figure 1

Overall, three-fifths of respondents indicated receiving career guidance from a faculty member. Astronomy bachelors who were heading to graduate school were more likely to report having received career guidance than those who entered the workforce.

Of the astronomy bachelors immediately pursuing graduate studies, about half were enrolled in an astronomy or astrophysics graduate program. The remaining graduate students were pursuing a variety of other disciplines, with physics being the most common. Students enrolled in physics or astronomy graduate programs were well supported, with virtually all having received support in the form of a teaching assistantship, research assistantship, or fellowship.

Half of the new astronomy bachelors were in the workforce in the winter after they received their degrees. Thirteen percent of these bachelors were continuing in positions they held prior to receiving their degrees. About one in seven (14%) of the astronomy bachelor's recipients indicated that they planned to enroll in a graduate program starting the next academic year, with an additional 12% enrolling in two or more years.

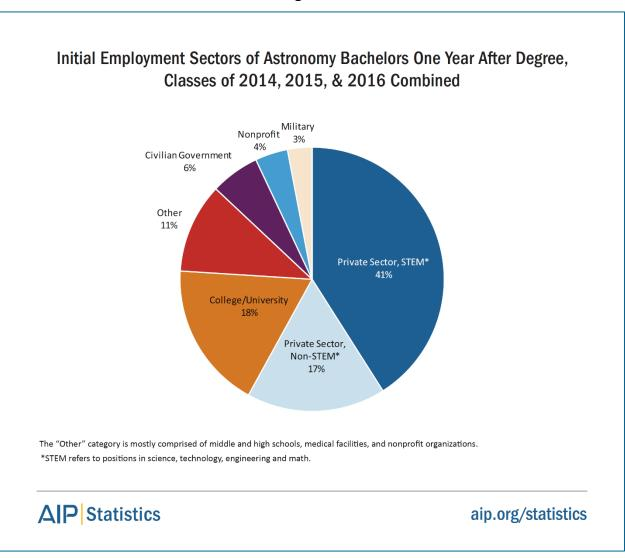


Figure 2

Astronomy Bachelors: Private Sector Employment

New astronomy bachelors secured employment in many sectors of the economy, with over half (58%) working in the private sector in the winter after they graduated (**Figure 2**). More than two-thirds of those employed in the private sector indicated they were working in a STEM (science, technology, engineering and math) field. The majority of these positions were in either engineering or computer science, with the remainder split between physics, astronomy, and other technical fields. Common job titles included "software developer" and "research analyst." Astronomy bachelors in private sector non-STEM positions worked in a variety of positions ranging from financial analysis to retail. About half of the bachelors in these non-STEM private sector positions indicated they were solving technical problems on a daily or weekly basis.

A large majority of astronomy bachelors working in the private sector were satisfied with the employment they held. Ninety-two percent of those working in a STEM field indicated they were satisfied with the position they held, compared to 84% of those who held non-STEM positions.

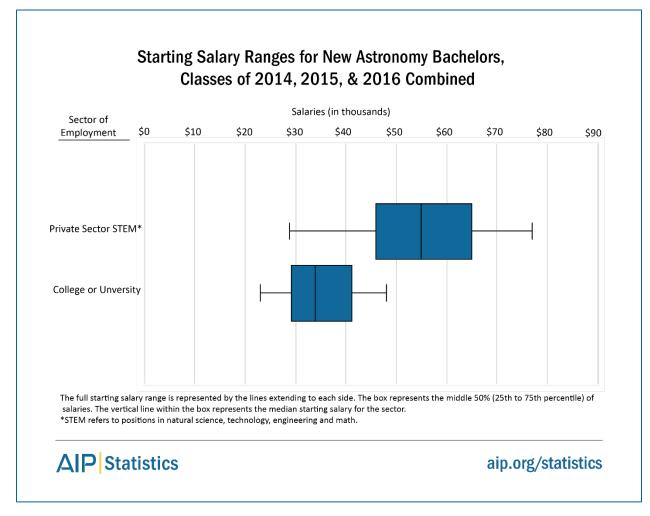
Astronomy Bachelors: College and University Employment

Almost one-fifth of the astronomy bachelors entering the workforce found jobs at colleges and universities (**Figure 2**). Of these, over half reported that they were working in the fields of physics or astronomy. Some worked at the institution's observatory. Most the bachelors working at colleges and universities had job titles similar to "research assistant." Over half did not consider their employment to be long term, indicating they had plans to enroll in a graduate program within a year, and almost 90% planned to enroll within 3 years.

Astronomy Bachelors: Starting Salaries

We are able to report salary ranges reliably only for degree recipients working in "Private Sector STEM" and "College or University" positions (**Figure 3**); there were too few data points in the other sectors. The range of starting salaries for astronomy bachelors employed in private sector STEM positions is quite wide, reflecting the variety of positions new astronomy bachelors accept. The private sector STEM positions had a median starting salary of \$55,000, where astronomy bachelors working at a college or university had a median salary of \$34,000. This figure does not include four salaries that we considered to be statistical outliers; these were "Software Engineer" and "Data Developer" positions in the private sector with salaries between \$100,000 and \$130,000.





Astronomy Masters

The classes of 2014, 2015, and 2016 averaged 24 exiting astronomy master's recipients per year. We received responses from 32 individuals (44%) from these 3 classes combined; we define these as individuals who received a master's degree in astronomy or astrophysics and did not continue their graduate studies in that department. Women comprised 43% of the astronomy masters awarded in these 3 graduating classes. (**Table 2**). Even though we have received outcome data for a large proportion of exiting astronomy masters, the low number of degrees overall limits what can be reliably reported.

	Demographic Profile of Classes of 2014, 201	-	-	
	Gender*	Men Women	57% 43%	
	Citizenship*	US Non-US	90% 10%	
	Age	Median	25	
ote: Exiting masters are o Data from the AIP Enrollr	defined as individuals who left their departmen			

More than half (58%) of the astronomy masters indicated they were employed in the winter following the year they received their degrees. A large majority of the employed astronomy masters reported they were working in STEM fields, with the most working in the private sector. The astronomy masters not in the workforce (42%) were continuing their education at a different department or institution, with three-quarters of these continuing to pursue graduate studies in astronomy. One respondent indicated that they were unemployed and seeking, and one left the US after receiving their degree.

Astronomy PhDs

The classes of 2014, 2015, and 2016 averaged 149 astronomy or astrophysics PhDs per year. This number does not include physics PhD recipients with dissertation subfields of astrophysics who received their PhDs from a physics department. Women represented a third of the recent degree recipients and non-US citizens a quarter (**Table 3**). For comparison, women represented about one-fifth of the physics PhDs and 47% of the non-US citizens during the same time period.

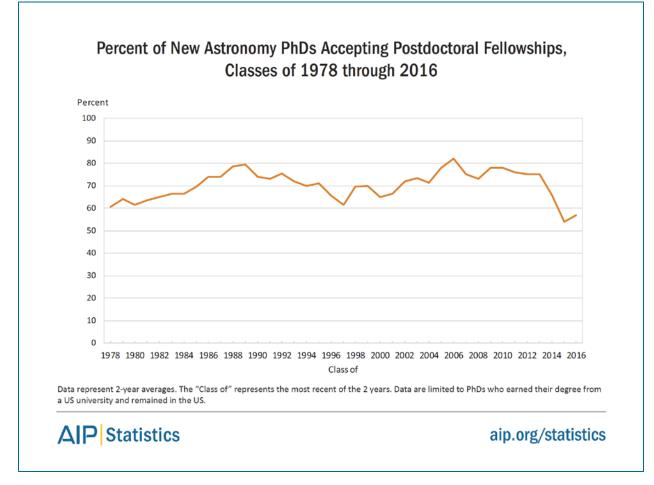
Demographic Profile Classes of 2014, 20		-	
Sex*	Male Female	66% 34%	
Citizenship*	US Non-US	74% 26%	
Age	Median	29	

The most commonly reported subfields of dissertation for astronomy PhDs from the classes of 2014, 2015, and 2016 combined were "Planetary Studies" and "Extragalactic Astronomy," with 18% of the PhDs indicating they specialized in one of these two fields. Women were more likely to have specialized in planetary studies or active galaxies than men.

Astronomy PhDs pursued a variety of post-degree career paths. Approximately one-third of the non-US citizens and one-eighth of the US citizens left the US after receiving their degree. Virtually all who left the US indicated that they accepted postdoctoral fellowships (postdocs). These respondents are not included in the analysis that follows.

Although decreasing in recent years, more than half of new astronomy PhDs accepted postdocs in the winter after receiving their degree (**Figure 4**). This decrease is offset by an increase in the proportion accepting potentially permanent positions, 40% in the combined classes of 2015 and 2016. As in the past, astronomy PhDs that were not US citizens accepted postdocs at a higher rate than US citizens (75% vs 53%) for the combined classes of 2014, 2015, and 2016.





Almost three-quarters of the new astronomy PhDs who accepted postdoctoral fellowships were working in academia, with almost a quarter employed in civilian government positions (**Table 4**). Virtually all of the new astronomers holding postdoctoral fellowships were working in the fields of physics or astronomy. In addition to those accepting postdocs, seven respondents were employed in other temporary positions, all of which were in academia.

Astronomy PhDs reported accepting postdoctoral fellowships for a variety of reasons. The most commonly cited reason for taking a postdoc was that it was "a necessary step to get a desired future position," with 69% indicating it was a very influential reason. Other common reasons included "to obtain research experience in my field" and "to work with a particular scientist or research group."

The majority (64%) of the new astronomy PhDs holding potentially permanent positions were employed in the private sector (**Table 4**). These PhDs primarily worked in the fields of software and data science, engineering, and business, with job titles such as "data scientist" and "quantitative researcher." All of those employed in the private sector indicated that they regularly worked on a team, were solving technical problems, and were involved with programming or system software. About a third indicated they were regularly involved with

either basic or applied research. A quarter of the potentially permanently employed astronomers were working in academia, with the majority having the title of assistant professor.

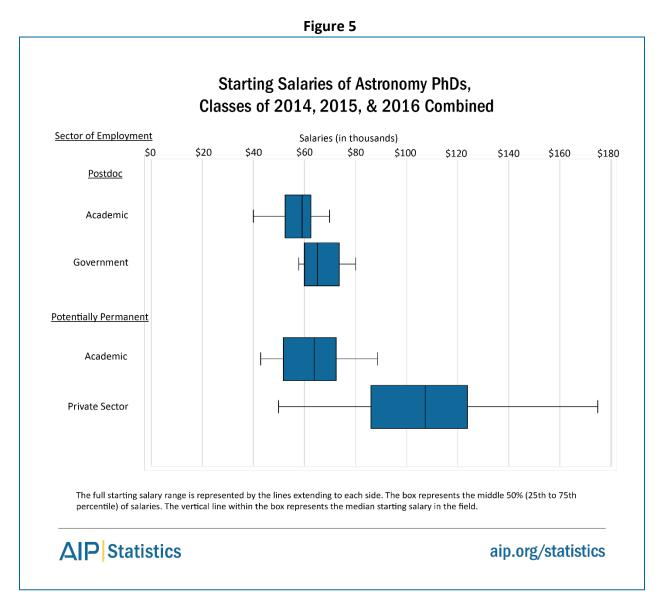
Overall, only a few (9%) of the astronomy PhDs in the workforce felt they were underemployed, and the majority of these were holding postdoctoral appointments. Only two individuals indicated they were not at least somewhat satisfied with their positions.

Table 4							
Type of Employment of New Astronomy PhDs by Employment Sector, Classes of 2014, 2015, & 2016 Combined							
	Initial Employment Type						
	ector of ployment	Postdoc %	Potentially Permanent %				
	Academic	72	25				
	Private	2	64				
Gov	vernment	23	8				
	Other	3	3				
		100%	100%				

Data are limited to PhDs who earned their degrees from a US university and remained in the US. Data are based on the responses of 118 PhD postdocs and 73 PhDs employed in potentially permanent positions. Additionally, there were seven respondents that indicated they were employed in a non-postdoctoral temporary position; all of which were in academia.



aip.org/statistics



New astronomy PhDs holding government postdocs were better compensated than postdocs in academia, with median starting salaries of \$65,000 and \$59,000, respectively (**Figure 5**). Starting salaries for new astronomers working in the private sector were considerably higher than those for their peers, with a median starting salary of \$107,500.

Survey Methodology

Each fall the Statistical Research Center conducts a Survey of Enrollments and Degrees, which asks all degree-granting physics and astronomy departments in the US to provide information concerning the number of students they have enrolled and counts of recent degree recipients. At the same time, we ask for the names and contact information for recent degree recipients. This degree recipient information is used to conduct our follow-up survey in the winter following the academic year in which respondents received their degrees. The post-degree outcome data in this "focus on" come from that survey.

Recent degree recipients can be difficult to reach because they tend to relocate after receiving their degrees. Departments often do not provide or do not have accurate contact information for their alumni. To assist us in determining outcome information and to help obtain updated contact information, we contact the advisors of non-responding degree recipients. The information obtained from the advisors is limited to citizenship, gender, employment status, sector of employment, location (in or out of the US), and subfield of dissertation for the PhDs.

Because astronomy degree classes at all levels are relatively small, we combined follow-up survey response data for three degree classes in order to reliably report on degree recipient outcomes. The follow-up surveys for astronomy degree recipients in the classes of 2014, 2015, and 2016 were administered in a web-based format. Non-responding degree recipients were contacted up to five times with invitations to participate in the survey.

The astronomy bachelor's classes of 2014, 2015, and 2016 consisted of 428, 459, and 469 bachelors, respectively. We received post-degree information on 34% of these degree recipients. Twenty-one percent of the post-degree data came from advisors, with the remainder coming from the bachelors themselves. Four percent of astronomy bachelors for whom we had outcome data did not remain in the US after receiving their degrees; these recipients are not included in the analyses.

The exiting astronomy master's classes of 2014, 2015, and 2016 consisted of 28, 22, and 22 masters, respectively. We received post-degree information on 44% of these degree recipients. Forty-seven percent of the post-degree data came from advisors, with the remainder coming from the masters themselves. Three percent (one respondent) of astronomy masters for whom we had outcome data did not remain in the US after receiving their degrees and are not included in the analyses.

The astronomy PhD classes of 2014, 2015, and 2016 consisted of 147, 130, and 170 PhDs, respectively. We received post-degree information on 60% of these degree recipients. Twentysix percent of the post-degree data came from advisors, and the remainder came from the PhD recipients themselves. PhD recipients with dissertation subfields of astrophysics who received their doctorate from a separate physics department are not included in this analysis. Seventeen percent of the astronomy PhDs for whom we had outcome data did not remain in the US after receiving their degrees and are not included in the analyses.

We thank the many astronomy departments, degree recipients, and faculty advisors who have made this publication possible.

e-Updates

You can sign up to receive e-mail alerts that notify you when we post a new report. Visit www.aip.org/statistics/e_updates to sign up. We will send you an e-Update only when we post a new report. You should receive no more than 20 messages in a year.

Follow Us on Twitter

The Statistical Research Center is your source for data on education and employment in physics, astronomy, and other physical sciences. Follow us at @AIPStatistics.

Astronomy Degree Recipients: One Year After Degree

By Patrick Mulvey and Jack Pold Published: August 2019

A product of the Statistical Research Center of the American Institute of Physics 1 Physics Ellipse, College Park, MD 20740